



PACKAGING OF HONEY







AATMANIRBHAR BHARAT

PM Formalisation of Micro Food Processing Enterprises Scheme (PM FME Scheme)

INTRODUCTION

Honey must comply basic composition and quality standards

Packaging industry must conduct tests like pollen count and physicochemical parameters like HMF, moisture, and color on obtaining lots of raw honey.

Promotion of classification of botanical sources of honeys

Compliance with the required mandatory standards during sales

Uni-floral honey has a higher commercial value than multi-floral honey.



Contd...

- Honey's shelf life is largely determined by packaging.
- Honey packaging plants need to be cautious about HMF content and moisture content of raw honey.
- Honey may be directly bottled into small retail containers or into large drums for storage or export, depending on the intended market.

Glass bottles/jars, followed by plastic bottles/jars or stainless steel drums (in case of large quantity) and squeezable jugs or bottles are the most common ways to pack honey.



DIFFERENT CONTAINERS USED DURING SUPPLY CHAIN OF HONEY



Harvesting/collection



Processing



Storage



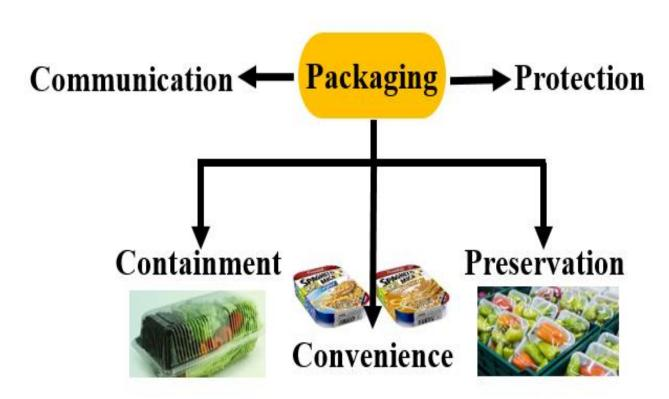
Distribution

CREATIVE SHAPES OF HONEY BOTTLES/JARS USED IN RETAIL OUTLETS



PACKAGING: PRINCIPLES AND FUNCTIONS

Packaging is a necessity for maintaining the quality; safety and integrity of raw as well as processed products from the farm or plant to consumption.

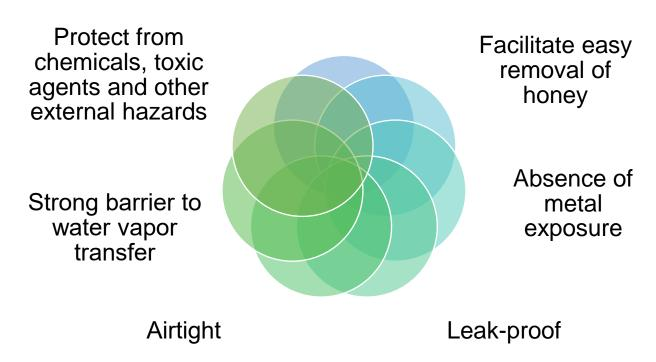


- Honey without a package is unimaginable.
- Packaging facilitates honey to retain its goodness and freshness.
- Predominant factors that decide the quality, safety and shelf-life of honey include: temperature, relative humidity and moisture content.
- Packaging of honey requires their own specific packaging materials as per the usages.
- Storage containers for honey should be made either of glass, plastic, and stainless steel or metal coated with food approved plastic, paint or beeswax to make air tight

Innovative packaging must meet the development of various novel packaging techniques and advanced inter-disciplinary applications.

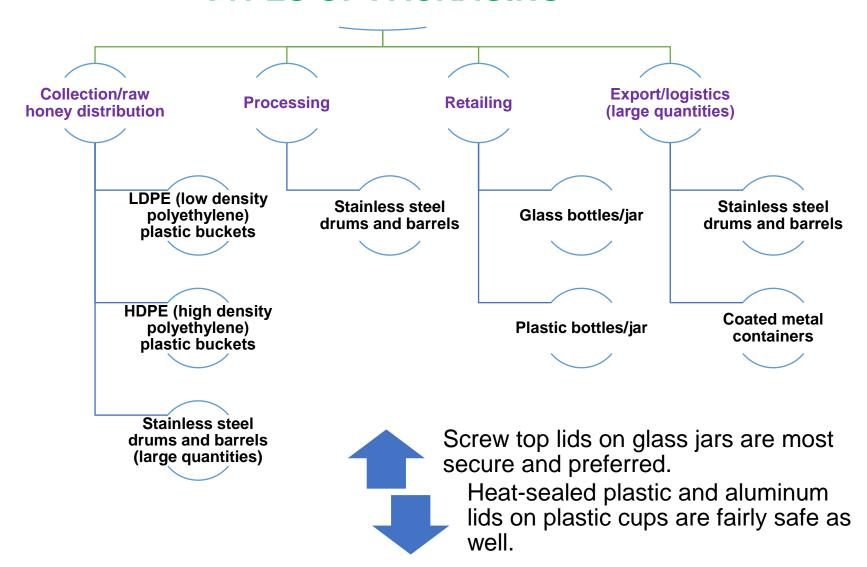
FEATURES OF PACKAGING

Odorless



Package choice should however also consider recyclability, disposability and environmentally friendly manufacturing of the packaging materials

TYPES OF PACKAGING



FACTORS AFFECTING PACKAGING CHOICE



Major local form of use

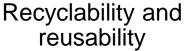
Length of time between processing, retailing and consumption

Potential appeal to consumers

Honey characteristics (like crystallization, fermentation and color)

Availability and cost of filling technologies and packaging materials

> Environmental compatibility of materials



GLASS AS PACKAGING MATERIAL



Chemically inert

Impermeable to gases and water vapours

Odorless

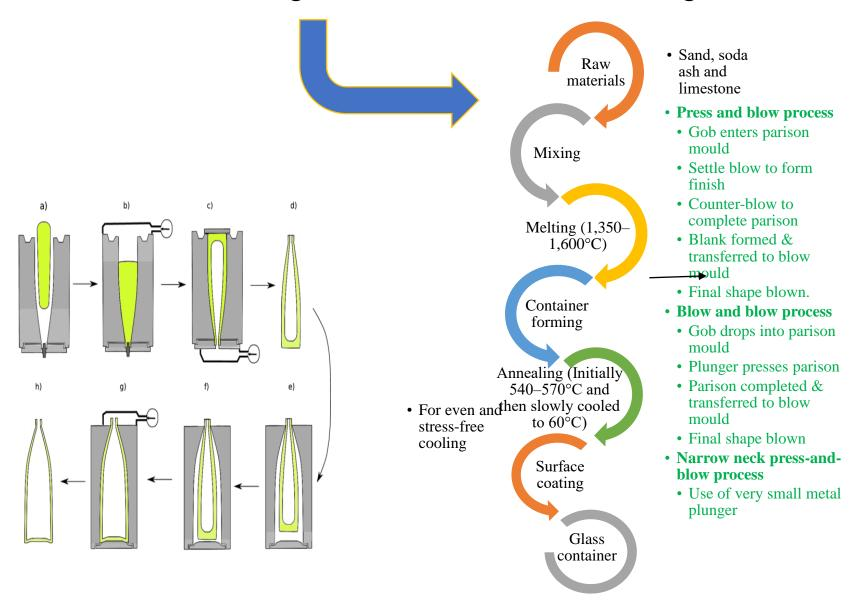
Absolute barrier against chemicals

Better appearance and attractiveness

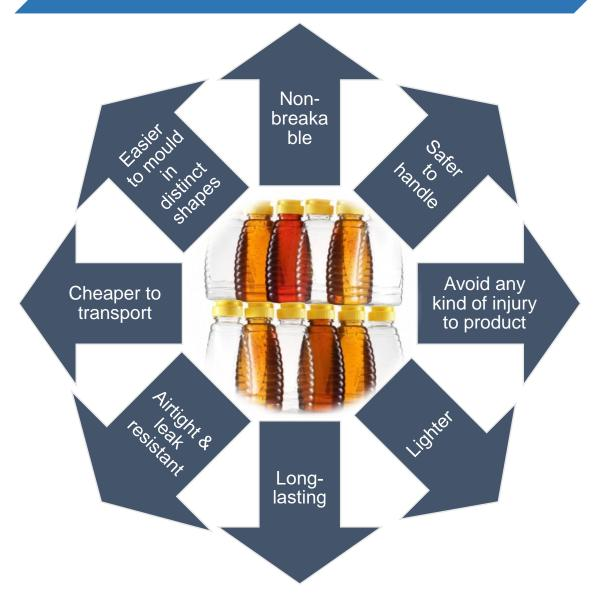
Square and round glass bottles are commonly found in honey market

High gas and moisture barrier properties in glass bottles/jars make them as a right option to pack honey

Process Flow Diagram of Glass Manufacturing



PLASTIC AS PACKAGING MATERIAL



PLASTIC BOTTLES OR JARS



Polyethylene terephthalate (PET)

High tensile strength, strong chemical resistance, light weight, low moisture and gas permeability, higher melting point 260°C and elasticity
Suitable for applications of high temperature

Polypropylene (PP)

Lowest density (900 kg/m³), fairly high melting point (160°C) and relatively lower cost

LDPE (low density polyethylene) and HDPE (high density polyethylene)

High impact strength, resistance to chemicals, water vapor, and weathering, high recyclability, low manufacturing and fabrication cost, melt temperatures (180-280°C and fast injection speeds

CREATIVE SHAPES IN PLASTIC PET BOTTLES



Square PET Bottles (250–1000g)



Lava PET Bottles (250-500g)



Squeeze Pet Bottles (250-500g)

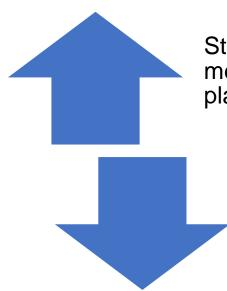


Wide Hex/hexagonal PET Jars (125-1000g)



Apple Pet Jars (200-1000g)


OTHER PACKAGING MATERIALS USED



Stainless steel, aluminum or metal coated with food-grade plastics

Used during transportation, storage and processing







LABELLING OF HONEY

- Labels must carry all the details about product and preferably a lot number to help the manufacturer to track issues.
- Positioning of label is important.
- Size, color and contrast of product information must be





Brand Product name or honey description Provenance information like variety, region, flora Weight Country of origin Ingredients list **Nutrition information** Use and storage directions Any warning and advisory statements Manufacturer/packer/processer information like name & address Barcode Packing date Best before (usually ≥18 months)

Contd...

Flexible and waterproof

Glossy
paper/film,
uncoated paper,
textured design
paper or even
eco-friendly
materials are
other choices



A solid, permanent adhesive vinyl label facestock - made from paper with lamination or an additional protective is a good option for honey stickers.

Clear film elegant "no label" look

GUIDELINES FOR HONEY LABELLING

- The honey package label should be referred to as the "honey" label or perhaps must give a floral source indication, such as "Rapeseed honey" or "Multifloral honey".
- Net weight, name and address of honey dealer, packer's registration number and the nutrition facts table should also be given.
- Honey can be labelled as:
 - (i) Honeydew honey,
 - (ii) Blend of Honeydew Honey and Blossom Honey If the product is mixture of Blossom or Nectar Honey and Honeydew honey
 - (iii) Carviacallosa Honey If the honey is derived from flower of Carviacallosa plant

FOOD SAFETY AND STANDARDS (PACKAGING AND LABELLING) REGULATIONS, 2011

Divided into



- (i) Food Safety and Standards (Packaging) Regulations, 2018
- (ii) Food Safety and Standards (Labelling and Display) Regulations, 2020

However, there are no separate labelling guidelines for honey particularly that require an attention because of growing cases of honey adulteration and fraudulent.

FOOD SAFETY AND STANDARDS (PACKAGING) REGULATIONS, 2018

General requirements for packaging materials

- Any material which comes in direct contact with food or likely to come in contact with food during supply chain shall be of food grade quality.
- Packaging materials shall be suitable for product type, storage conditions and equipment for filling, sealing and packaging of food.
- Packaging materials shall be able to withstand mechanical, chemical or thermal stresses encountered during normal transportation.
- Food products shall be packed in clean, hygienic and tamper-proof package or container.

- The sealing material shall be compatible with the product and the containers as well as the closure systems used for the containers.
- Plastic containers of capacity 5 liter and above and Glass bottles, which are reused for packaging of food, shall be suitably durable, easy to clean or disinfect.
- Printing inks for use on food packages shall conform to IS: 15495.
- Printed surface of packaging material shall not come into direct contact with food products.

SPECIFIC REQUIREMENTS FOR PACKAGING MATERIALS

- Glass containers intended to come in contact with food products
 - Free from blisters, mold marks, stones, chippings, cords, seeds, and other visible defects.
 - Smooth surface without cracks, pinholes, and sharp edges.
 - Sealing surface shall be free from hairline cracks and prominent seam marks.

Plastic materials intended to come in contact with food products

- Plastic materials used conform to Indian Standards specifications (Schedule – III)
- All plastic packaging materials shall pass the prescribed overall migration limit of 60mg/kg or 10mg/dm2 when tested as per IS 9845 with no visible color migration.
- Pigments or Colorants for use in plastics in contact with food products shall conform to IS: 9833.
- Products made of recycled plastics shall not be used for packaging, storing, carrying or dispensing articles of food.

SUGGESTED PACKAGING MATERIALS FOR HONEY IN SCHEDULE -IV

- Glass bottle with Metal Caps or Plastic (polypropylene (PP) or Highdensity polyethylene (HDPE) Caps.
- Plastic-based Thermoformed container.
- Blister Pack with foil or polyethylene lid.
- Polyethylene Terephthalate (PET) container with Plastic Caps.
- Plastic laminated Tube.

FOOD SAFETY AND STANDARDS (LABELLING AND DISPLAY) REGULATIONS, 2020

- Name of the food
- List of ingredients, nutritional information, and declaration of vegetarian logo or non-vegetarian logo
- Declaration regarding food additive
- Name and complete address of concerned brand owner, manufacturer, marketer, packer, and bottler
- FSSAI logo with license number

- Net quantity
- Retail sale prices
- Consumer care details
- Lot /code/batch number
- Date marking
- "Date of manufacture or packaging" and "Expiry/Use by"

STORAGE OF HONEY



Shelf life – 1.5 or 2 years

Storage of honey in air-tight glass/plastic (PET) containers

Store below 37°C temperatures

Optimum storage temperature: 10-25°C

Keep in cool dry places away from direct sunlight





PM FORMALISATION OF MICRO FOOD PROCESSING ENTERPRISES SCHEME (PMFME)

TOTAL OUTLAY: RS.10,000 CRORE

- 2,00,000 FPOs/SHGs/Cooperatives and working micro enterprises to be directly benefitted
- Expected to generate 9 lakh skilled and semi-skilled jobs
- To be implemented over a 5-yr period from 2020-21 to 2024-25
- Cluster approach
- Focus on Perishables.



Helpline Number \$\&+911302281089

For More details Contact:

National Institute of Food Technology and Entrepreneurship and Management

Ministry of Food Processing Industries

Plot No. 97, Sector-56, HSIIDC, Industrial Estate, Kundli, Sonipat, Haryana-131028

Website: http://www.niftem.ac.in Email: pmfmecell@niftem.ac.in

Call: 0130-2281089